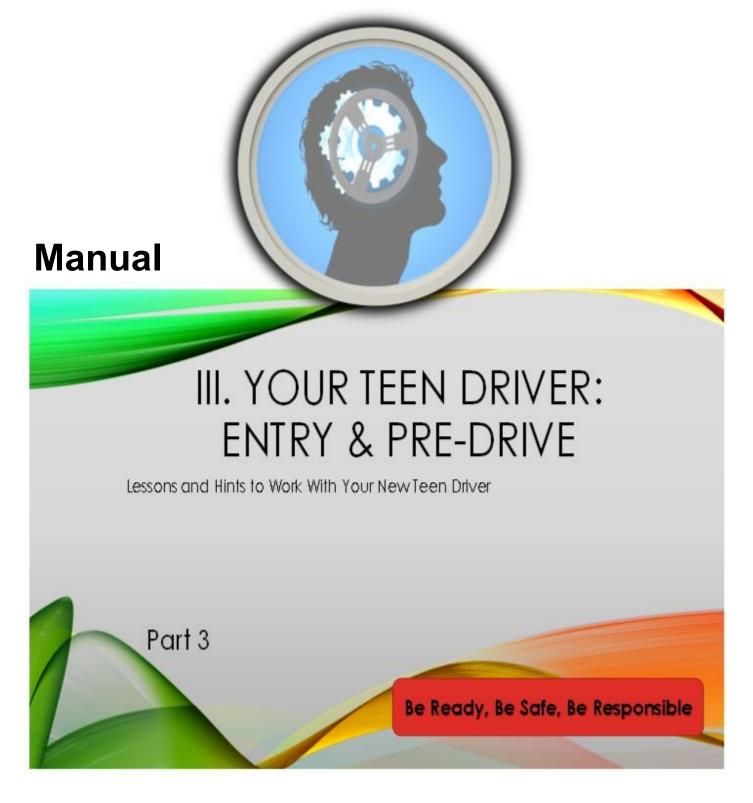
Lessons and Hints to Work With Your New Teen Driver









These resources are based on a behind the wheel program that is used by trained driver education teachers.

Lessons ar

Purpose :

- to give adults supervising practice driving with a teen driver, an orderly, standard routine.
- To provide objectives and methods similar to those used by in-car driving instructors that may:
 - reduce stressful situations for adult and teen.
 - reduce risk by allowing the teen driver to gradually progress through skill levels and driving environments.
 - The "Be Ready, Be Safe, Be Responsible" approach, is the motto used by the Novice Driver Statewide Program, and is used in the PA Perceptual Driving Curriculum.

Be Ready, Be Safe, Be Responsible

Lessons and Hints to Work With Your New Teen Driver

These resources are based on a behind the wheel program that is used by trained driver education teachers.

Purpose :

to give adults supervising practice driving with a teen driver, an orderly, standard routine. To provide objectives and methods similar to those used by in-car driving instructors that may:

reduce stressful situations for adult and teen.

reduce risk by allowing the teen driver to gradually progress through skill levels and driving environments.

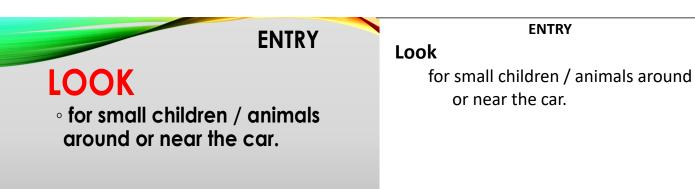
The **"Be Ready, Be Safe, Be Responsible"** approach, is the motto used by the Novice Driver Statewide Program, and

is used in the PA Perceptual Driving Curriculum.



ENTRY ENTER - UNLOCK, ENTER I f parked on street-Key in hand From front – Why? Be Ready, Be Safe, Be Responsible ENTER - UNLOCK, ENTER If parked on street-Key in hand From front – Why?







<u>ENTRY</u>

Be Ready, Be Safe, Be Responsible

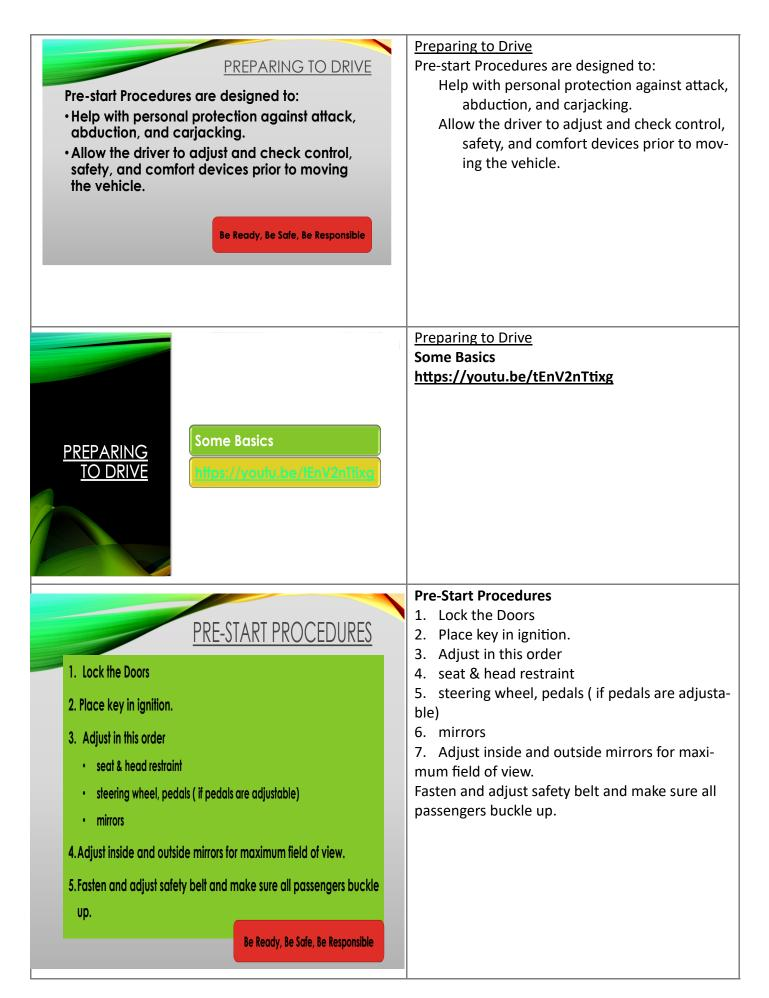
ENTER - UNLOCK, ENTER

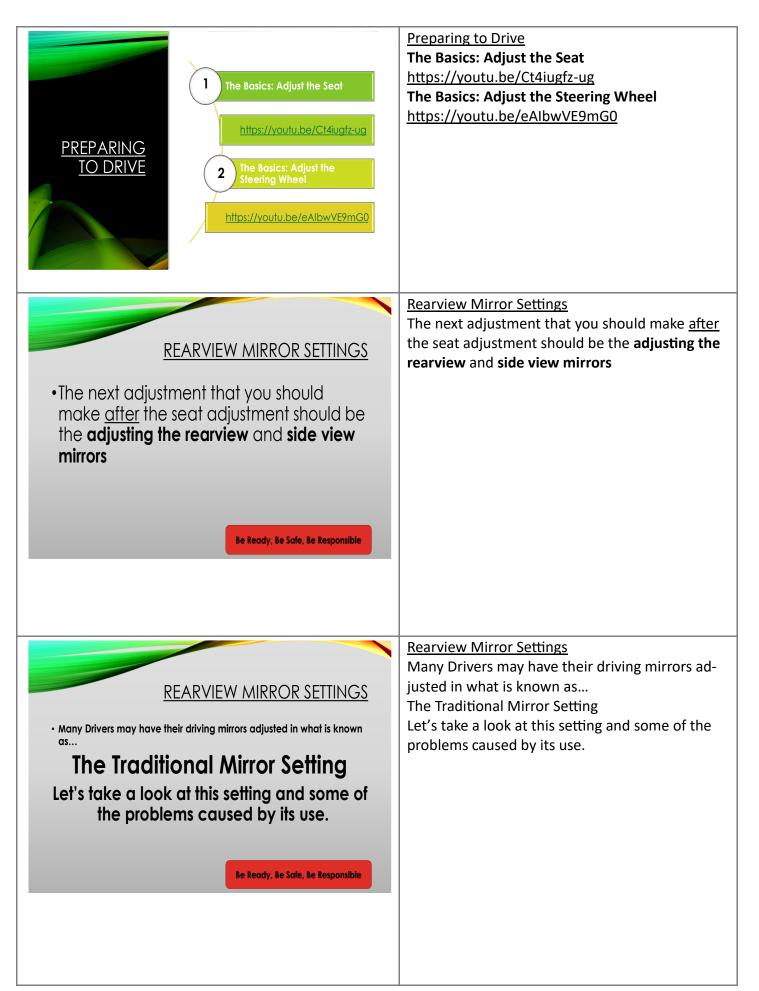
If parked on street Key in hand

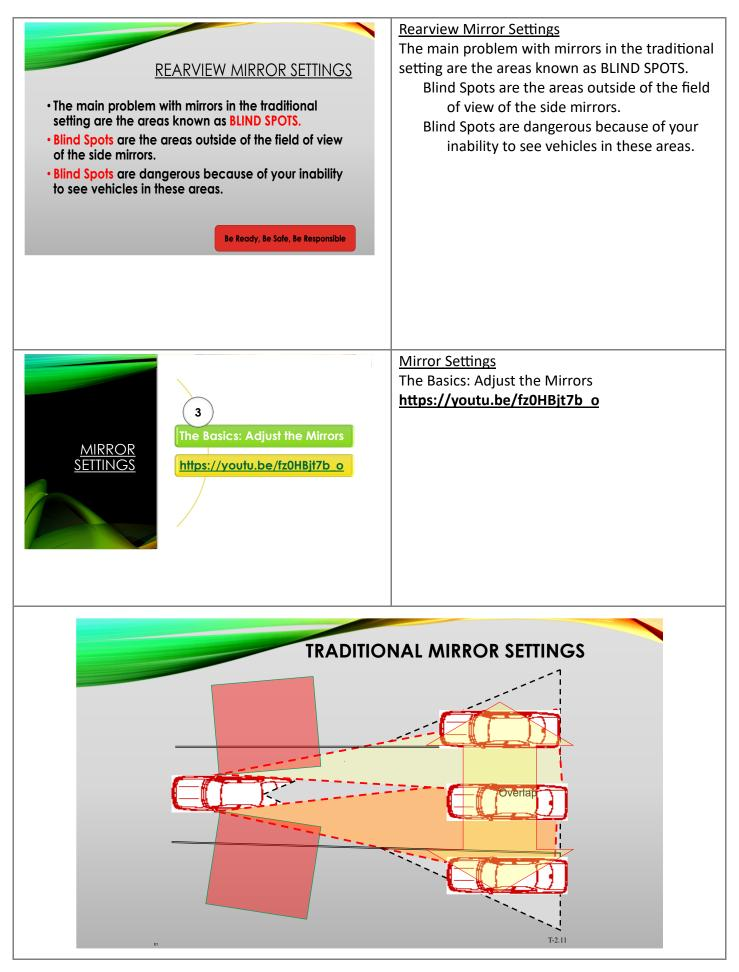
• From front – Why?

ENTER - UNLOCK, ENTER If parked on street-Key in hand From front – Why?

<image>

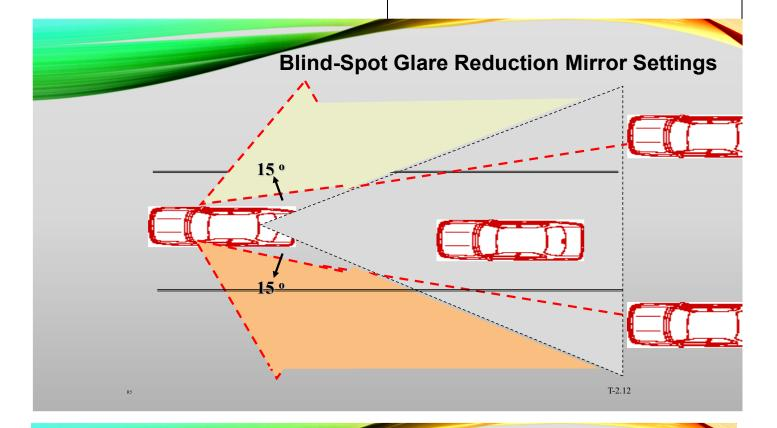







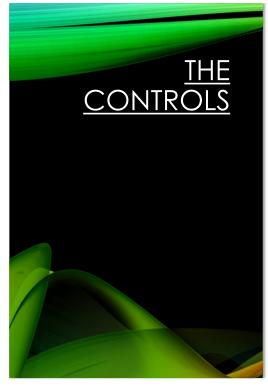
Mirror Settings One way to combat the problems caused by the traditional mirror setting is to adjust the mirrors to what is known as...

Blind-spot glare reduction



ENHANCED-(B.S.G.R) SETTING





The Basics: Understanding the Car

Have the driver find and operate the devices and identify the dash lights

Practice this as a routine every time.

https://youtu.be/EuY9h2injks

<u>The Controls</u> <u>4.The Basics: Understanding the Car</u>

Have the driver find and operate the devices and identify the dash lights Practice this as a routine every time. https://youtu.be/EuY9h2injks



4

WORK SLOWLY

REPEAT, REPEAT, REPEAT

Be Ready, Be Safe, Be Responsible

Be Ready, Be Safe, Be Responsible

This series was produced by the Novice Driver Statewide Program and the IUP Institute for Rural Health and Safety through a grant from the PA Highway Safety Office

Videos and Photos: IRHS/NDSP Other Photos , 3-D models: Creative Commons and MS online resources You Tube Links-CHOP

