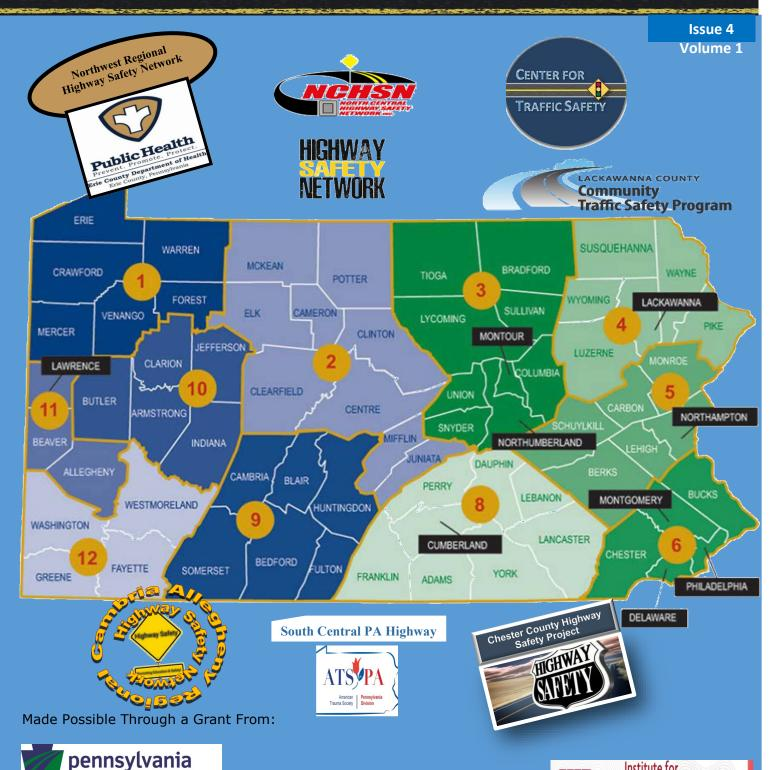


Newsletter



Contents

This Issue	2
Your New Teen Driver	3
GDL, Law,	4
Risk Reduction	4
Pre-Entry	5
Procedures	5
Entry &	
Pre-Drive Procedures	6
Perceptual	7
Driving	
Starting & Moving	
	8
Procedures	
SWPBIS and	
Your Teen	9
Driver	

Issue 4
Keystone CTSP
Published through a PA HSO
PennDOT Grant and the
IUP IRHS Novice Statewide
Driver Program

PA HSO:

Chris Swihura
CTSP Program Manager
Christy Timbrell
HSO Project Administrator

NDSP IUP/IRHS:

Louis Pesci, Ed.D.
Project Director
Timothy J. Runge, Ph.D.
SWPBIS Coordinator
Kathleen Ammerman
Asst. SWPBIS
Kevin Wolford
Project Coordinator



Hello to all. We hope that you and your families are doing well. We all find ourselves continuing to slowly navigate through these uncertain events, and realize that a return to "normal" for many things is still a bit distant. In some ways, things haven't changed much as new uncertainties present themselves.

We look to the beginning of a new school year with the important focus on safe driving behaviors to protect students. Information reminding drivers of school bus and school zone safety as well as awareness of student pedestrians are at the heart of safety programs during this time of year.

A spotlight should be made to those teen drivers returning to class and travelling to school, practices, and various events. Factors to consider are: the lapse in their driving time between the shutdown of schools in March and subsequent return, the hiatus of in-car driving programs and in some cases driver ed classes, and the modifications in license testing.

As driver education and community safety programs continue in a state of flux, and as pointed out previously, an approach targeted to safety programs becoming more involved with mentor drivers using involvement with schools (both with and without driver education programs), provides the opportunity to interact with teachers and focus on novice drivers while also providing their parents or guardians with standardized resources and the approved Perceptual Program.

The parent/guardian education resources produced by the Novice Driver Statewide Program are completed and ready to be released for use by CTSP offices. These can be used in a traditional public presentation form or through the web-based platforms that we've become familiar with over the past few months. Links to these will be sent to your offices that will allow internet ac-cess.

Our series titled; "Your Teen Driver" is based on the NDSP maxim of "Be Ready, Be Safe, Be Responsible", provides instructional segments for mentor drivers on GDL, the Perceptual Driving Program, including the distracted driving/driver and occupant protection segments, procedures for a standard driving routine, and information on SWPBIS and driver education.

These are available as PowerPoint shows and PDF documents. Corresponding manuals accompa-ny each segment.

As we anticipate a new grant in the coming year, we will be continuing our research and expanding the NDSP to more SWPBIS schools. Following this first set of educational resources, a series of in-car lesson sources for mentor drivers will be produced, as well a spotlighting the novice driver decision making process. Instruction and workshops for CTSP that cover the Perceptual and Driver Proficiency Programs are also included in this mix.

As always, stay safe.



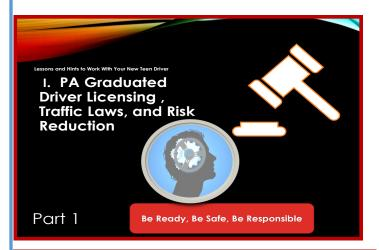


Lessons and Hints to Work With Your New Teen Driver

These resources are based on a behind the wheel program that is used by trained driver education teachers.

Purposes:


- to give adults supervising practice driving with a teen driver, an orderly, standard routine.
- to provide objectives and methods similar to those used by in-car driving instructors that may:
 - reduce stressful situations for adult and teen.
 - reduce risk by allowing the teen driver to gradually progress through skill levels and driving en-vironments.





























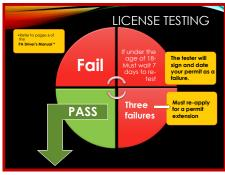


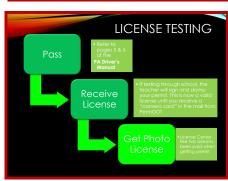








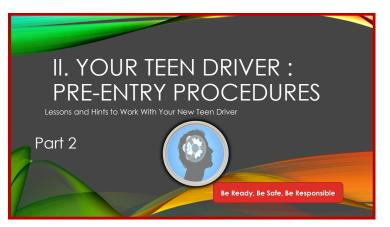




Segment I contains:

- Traffic and administrative laws
- Graduated Driver Licensing
- PA driver license testing

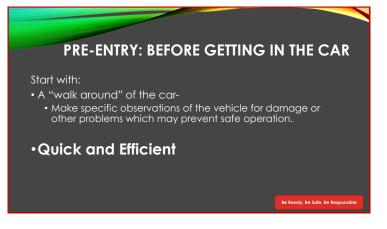












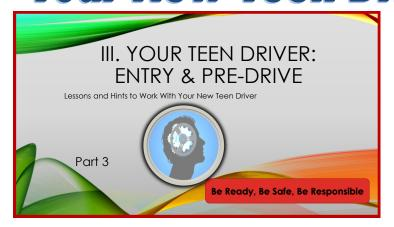




Segment II contains:

- Pointers for teaching in-car lessons to a new driver
- A listing of pre-entry procedures
- A checklist of potential vehicles problems to check for before driving

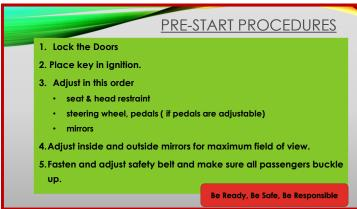














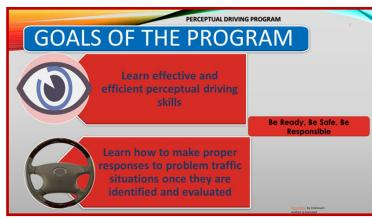


Segment III contains:

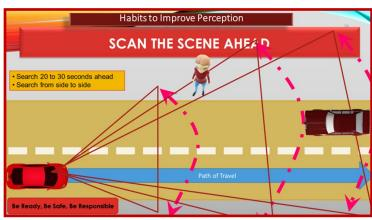
- Information entry procedures
- · Preparing to drive habits
- Pre-start procedures
- Mirror settings

















OCCUPANT PROTECTION SAFETY RESTRAINTS / AIR BAGS - PROPER USE AIR BAGS: CORRECT USE IS IMPORTANT • Seat Adjustment- is important • Driver should adjust seat for minimum 10 inch clearance between chest and steering wheel • Raise seat (no power seat? - use wedge-shaped cushion), adjust steering wheel downward if possible to direct air bag at chest instead of face IIF BLADY, IL SAFE, BLE RESPONSIBLE

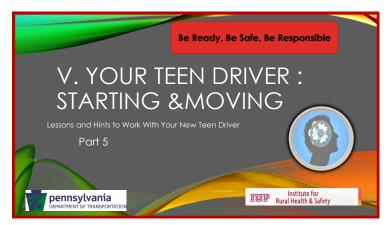
https://www.youtube.com/watch?v=U6gNknUQbic

Segment IV contains:

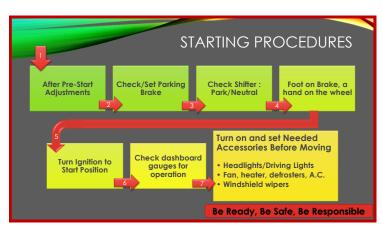
- Perceptual driving habits
- Eye and scanning habits
- Distracted driving
- Occupant protection and seatbelt use

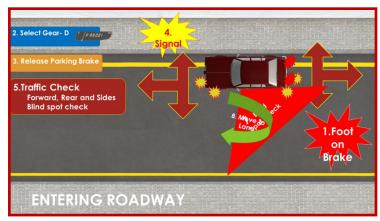
Sections 2 & 3 are from the revised Perceptual Driving curriculum.

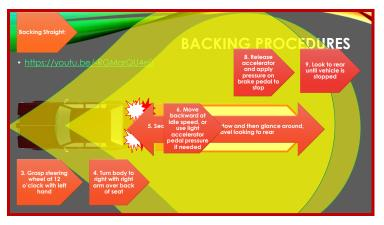


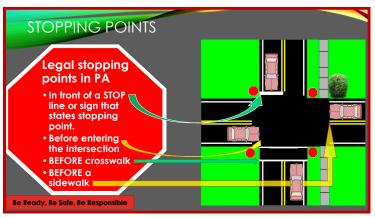


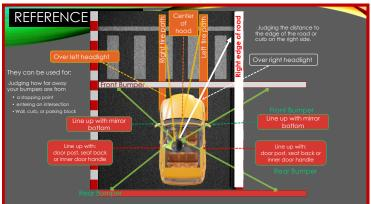












Segment V contains sections on:

- Starting procedures
- Entering the roadway
- Backing procedures
- Stopping and stopping points
- Vehicle position in space references





The Perceptual Driving Program and SWPBIS:

A Behavioral Approach to Driver Education Louis J. Pesci, DEd Timothy J. Runge, PhD, NCSP, BCBA Kathleen Ammerman, MEd Kevin Wolford

Indiana University of Pennsylvania



Pennsylvania Department of Transportation

SWPBIS = School Wide Positive Behavioral Interventions and Supports

- · Evidence-based, data-driven service framework
- Utilizes a multi-tiered system of supports to address the behavioral and social needs of student
- Emphasizes explicit instruction in expected behaviors, across multiple school setting and situations.
- Focuses on using positive behavioral methods to reinforce appropriate behavior as opposed to using aversive (e.g. punishment) as a first step in school-wide behavior change.

TUTE STORY

PBIS in the Parking Lot

- · Assessments of students' actual driving behavior
 - Observation of wearing seat belts and refraining from texting
- Students exhibiting these safe driving behaviors will receive SWPBIS token
- Collection of data regarding driving habits is underway

षाणा

PBIS in the Driver Education Classroom

- This adaptation of SWPBIS to driver education will utilize the same tiered levels of assessment, instruction / intervention, and reinforcement based on students' need.
- All eligible students (those of driving age) will be provided direct, explicit instruction on safe driving, including the use of seat belts and avoiding distractions (e.g., cell phones).
- Pre- and post-test data will be used to evaluate the extent to which students learned safe driving techniques from the instruction. Additionally, assessments of students' actual driving behavior will be randomly observed in occasional morning and afternoon safety checks.

TUI

What to Expect

- Members of our team occasionally standing in the school parking lot with clip boards collecting data
- Reinforcers provided to students by school personnel for safe driving behavior:
 - Wearing a seatbelt (driver and passengers)
 - Refraining from cell phone use (Driver only)

TUTE

What can you do at home?

- Praise students for wearing seatbelt
- Praise students for not using cell phone while driving
- Encourage students to use some of the alternative strategies suggests above such as:
 - Designating a passenger to handle phone
 - Speaking up Remind friends not to text and drive/offer to use phone for them as a passenger

This segment contains explains the Novice Driver Grant and the use of SWPBIS with Driver Education, and our research method.

वाणा



Institute for Rural Health & Safety

2712 West Pike Rd. Indiana, PA 15701 724-357-4051 724-357-4877