# A. General Information

#### A0 Respondent Information (Not for Publication)

Name:	Lori Harkleroad
Title:	Associate Director
Office:	Institutional Research Planning & Assessment
Mailing Address:	1011 South Drive, 401 Sutton Hall
City/State/Zip/Country:	Indiana, PA 15705, United States
Phone:	724-357-4077
Fax:	724-357-3833
E-mail Address:	loriih@iup.edu
Are your responses to the CDS posted for X	Yes
reference on your institution's Web site?	No

If yes, please provide the URL of the corresponding Web page: https://www.iup.edu/planningandassessment/university-data/common-data-set/index.html

**A0A** We invite you to indicate if there are items on the CDS for which you cannot use the requested analytic convention, cannot provide data for the cohort requested, whose methodology is unclear, or about which you have questions or comments in general. This information will not be published but will help the publishers further refine CDS items.

## A1 Address Information

Name of College/University:	Indiana University of Pennsylvania
Mailing Address:	1011 South Drive
City/State/Zip/Country:	Indiana PA 15705 United States
Street Address (if different):	
City/State/Zip/Country:	
Main Phone Number:	724-357-2100
WWW Home Page Address:	www.iup.edu
Admissions Phone Number:	724-357-2230
Admissions Toll-Free Phone Number:	
Admissions Office Mailing Address:	1011 South Drive, Sutton Hall Suite 120
City/State/Zip/Country:	Indiana, PA 15705 United States
Admissions Fax Number:	724-357-6281
Admissions E-mail Address:	admissions-inquiry@iup.edu
If there is a separate URL for your school's onlin	e application, please specify:

www.iup.edu/applynow

If you have a mailing address other than the above to which applications should be sent, please provide:

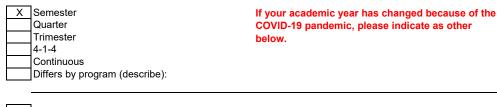
#### A2 Source of institutional control (Check only one):

Х	Pul	blic
	Priv	vate (nonprofit)
	Pro	oprietary

#### A3 Classify your undergraduate institution:

Coeducational college
Men's college
Women's college

#### A4 Academic year calendar:



Other (describe):

#### A5 Degrees offered by your institution:

Х	Certificate
	Diploma
Х	Associate
	Transfer Associate
	Terminal Associate
Х	Bachelor's
Х	Postbachelor's certificate
Х	Master's
Х	Post-master's certificate
Х	Doctoral degree research/scholarship
Х	Doctoral degree – professional practice
	Doctoral degree other

# A6 Diversity, Equity, and Inclusion

If you have a diversity, equity, and inclusion office or department, please provide the URL of the corresponding Web page: <a href="https://www.iup.edu/about/diversity-equity-inclusion/index.html">https://www.iup.edu/about/diversity-equity-inclusion/index.html</a>

# **B. ENROLLMENT AND PERSISTENCE**

# B1 Institutional Enrollment - Men and Women

Provide numbers of students for each of the following categories as of the institution's official fall reporting date

- Note: Report students formerly designated as "first professional" in the graduate cells.
- For information on reporting study abroad students please see: This Document at NCES.GOV
- If your institution collects and reports non-binary gender data, please use the "Another Gender" category.
- In cases where gender information is not provided, please distribute across the two-binary categories.

	FULL-TIME			
	Men	Women	<b>Another Gender</b>	Men
Undergraduates				
Degree-seeking, first-time, first-				
vear	652	1,085	0	18
Other first-year, degree-seeking	247	313	0	39
All other degree-seeking	1,417	2,421	0	172
Total degree-seeking	2,316	3,819	0	229
All other undergraduates enrolled	21	27	0	204
Total undergraduates	2,337	3,846	0	433
Graduate				
Degree-seeking, first-time	114	183	0	41
All other degree-seeking	137	205	0	309
All other graduates enrolled in	39	11	0	22
Total graduate	290	399	0	372
Total all students	2,627	4,245	0	805

Totals match PASSHE. Number in FT and PT differ due to how PASSHE calculates FT PT for Clock Ho

Total all undergraduates	7,047	
Total all graduate	1778	
GRAND TOTAL ALL STUDENTS	8,825	Includes Clock Hour and Study Abroads Removed

# B2 Enrollment by Racial/Ethnic Category.

Provide numbers of undergraduate students for each of the following categories as of the institution's official fa **2022**.

- Include international students only in the category "Nonresidents."
- Complete the "Total Undergraduates" column only if you cannot provide data for the first two columns.
- Report as your institution reports to IPEDS: persons who are Hispanic should be reported only on the Hispanic line, not under any race, and persons who are non-Hispanic multi-racial should be reported only under "Two or more races."
- New guidance from IPEDS for reporting aggregate data:

Racial/ethnic designations are requested only for United States citizens, residents, and other eligible non-citize Eligible non-citizens include all students who completed high school or a GED equivalency within the United St (including DACA and undocumented students) and who were not on an F-1 non-immigrant student visa at the high school graduation.

More information about other eligible (for financial aid purposes) non-citizens is available at <a href="https://studentaid.gov/understandaid/eligibility/requirements/non-us-citizens">https://studentaid.gov/understandaid/eligibility/requirements/non-us-citizens</a>.

Nonresident - A person who is not a citizen or national of the United States and who is in this country on a stuc or temporary basis and does not have the right to remain indefinitely. Do not include DACA, undocumented, or eligible noncitizens in this category.

NOTE - Nonresidents are to be reported separately, in the boxes provided, rather than included in any of the s racial/ethnic categories or in race/ethnicity unknown.

	Degree-Seeking First-Time First Year	Degree-Seeking Undergraduates (include first-time first-year)	Total Undergraduates (both degree & non-degree- seeking)
Nonresidents	5	59	119
Hispanic/Latino	105	344	348
Black or African American, non-Hispanic	237	694	703
White, non-Hispanic	1,253	5,001	5,221
American Indian or Alaska Native, non-Hispanic	22	43	45
Asian, non-Hispanic	18	84	93
Native Hawaiian or other Pacific Islander, non-Hispa Two or more races, non-Hispanic	3	3	3
Race and/or ethnicity unknown	35	103	230
TOTAL	1,761	6,619	7,047

# Persistence

# B3 Number of degrees awarded by your institution from July 1, 2021, to June 30, 2022.

Certificate/diploma	212	
Associate degrees	27	-
Bachelor's degrees	1598	_
Postbachelor's certificates	37	ALL Matches PASSHE
Master's degrees	642	
Post-Master's certificates	27	
Doctoral degrees –	101	
Doctoral degrees – professional		_
practice	14	_
Doctoral degrees – other		_

# **B4-B21: Graduation Rates**

The items in this section correspond to data elements collected by the IPEDS Web-based Data Collection Sys

• For complete instructions and definitions of data elements, see the IPEDS GRS Forms and Instructions for the 2022-2023 Survey. <u>https://nces.ed.gov/ipeds/use-the-data/survey-components/9/graduation-rates</u>

# In the following section for bachelor's or equivalent programs, please disaggregate the Fall 2015 and I

- Students who received a Federal Pell Grant\*
- Recipients of a subsidized Stafford Loan who did not receive a Pell Grant
- Students who did not receive either a Pell Grant or a subsidized Stafford Loan
- Total (all students, regardless of Pell Grant or subsidized loan status)

\*Students who received both a Federal Pell Grant and a subsidized Stafford Loan should be reported in the "R

For each graduation rate grid below, the numbers in the first three columns for Questions A-G should sum to t

# For Bachelor's or Equivalent Programs

Please provide data for the **Fall 2016** cohort if available. If Fall 2016 cohort data are not available, provide data cohort.

# Fall 2016 Cohort

		Recipients of a Federal Pell Grant	Recipients of a Subsidized Stafford Loan who did not receive a Pell Grant	Students who did not receive either a Pell Grant or a subsidized Stafford Loan	<b>Total</b> (sum of 3 columns to the left)
Α	Initial 2016 cohort of first-time, full- time, bachelor's (or equivalent) degree-seeking undergraduate students				0
В	Of the initial 2016 cohort, how many did not persist and did not graduate for the following reasons: • Deceased • Permanently Disabled • Armed Forces • Foreign Aid Service of the Federal Government • Official church missions • Report Total Allowable Exclusions				0
С	Final 2016 cohort, after adjusting for allowable exclusions	0	0	0	0
D	Of the initial 2015 cohort, how many completed the program in four years or less (by Aug. 31, 2020)				0
E	Of the initial 2016 cohort, how many completed the program in more than four years but in five years or less (after Aug. 31, 2020 and by Aug. 31, 2021)				0
F	Of the initial 2016 cohort, how many completed the program in more than five years but in six years or less (after Aug. 31, 2021 and by Aug. 31, 2022)				0
G	Total graduating within six years (sum of lines D, E, and F)	0	0	0	0
н	Six-year graduation rate for 2016 cohort (G divided by C)	#DIV/0!	#DIV/0!	#DIV/0!	#DIV/0!

# Fall 2015 Cohort

Recipient Federal Gran	Pell Stafford Loan who did not	Students who did not receive either a Pell Grant or a subsidized Stafford Loan	<b>Total</b> (sum of 3 columns to the left)
------------------------------	--------------------------------	--	---

A	Initial 2015 cohort of first-time, full- time, bachelor's (or equivalent) degree-seeking undergraduate students	1057	628	789	2474
В	Of the initial 2015 cohort, how many did not persist and did not graduate for the following reasons: • Deceased • Permanently Disabled • Armed Forces • Foreign Aid Service of the Federal Government • Official church missions • Report Total Allowable Exclusions	4	2	2	8
С	Final 2015 cohort, after adjusting for allowable exclusions	1053	626	787	2466
D	Of the initial 2015 cohort, how many completed the program in four years or less (by Aug. 31, 2019)	298	317	417	1032
E	Of the initial 2015 cohort, how many completed the program in more than four years but in five years or less (after Aug. 31, 2019 and by Aug. 31, 2020)	132	75	105	312
F	Of the initial 2015 cohort, how many completed the program in more than five years but in six years or less (after Aug. 31, 2020 and by Aug. 31, 2021)	23	14	19	56
G	Total graduating within six years (sum of lines D, E, and F)	453	406	541	1400
н	Six-year graduation rate for 2015 cohort (G divided by C)	0.43019943	0.6485623	0.687420584	0.567721006

# For Two-Year Institutions

812

Please provide data for the 2019 cohort if available. If 2019 cohort data are not available, provide data for the :

		2019 Cohort
B12	Initial cohort, total of first-time, full-time degree/certificate-seeking students:	
-	Of the initial cohort, how many did not persist and did not graduate for the following reasons:	
	• Death	
	Permanently Disability	
	Service in the armed forces,	
	Foreign aid service of the federal government	
	Official church missions	
	Report total allowable exclusions	
B14	Final cohort, after adjusting for allowable exclusions:	0
B15	Completers of programs of less than two years duration (total):	

B16	Completers of programs of less than two years within 150 percent of normal time:	
B17	Completers of programs of at least two but less than four years (total):	
	Completers of programs of at least two but less than four-years within 150 percent of normal time:	
B19	Total transfers-out (within three years) to other institutions:	
B20	Total transfers to two-year institutions:	
B21	Total transfers to four-year institutions:	

# **B22. Retention Rates**

Report for the cohort of all full-time, first-time bachelor's (or equivalent) degree-seeking undergraduate studen preceding summer term).

- The initial cohort may be adjusted for students who departed for the following reasons:
- \* Death
- \* Permanent Disability
- \* Service in the armed forces
- \* Foreign aid service of the federal government
- \* Official church missions
- \* No other adjustments to the initial cohort should be made.
- **B22** For the cohort of all full-time bachelor's (or equivalent) degree-seeking undergraduate students who entered your institution as first-year students in Fall 2021 (or the preceding summer term), what percentage was enrolled at your institution as of the date your institution calculates its official enrollment in Fall 2022.

# e or as of <u>October 19, 2022.</u>

PART-TIME		
Women	Another Gender	
6	0	
28	0	
221	0	
255	0	
176		
431	0	
66	0	
608	0	
43	0	
717	0	
1,148	0	

1761 627 4,231 6,619 428 7,047	3,522
404 1,259 115 <b>1778</b> 8,825	

urs

all reporting date or as of October 19,

ens. tates time of

Jent visa r other

even

stem's Graduation Rate Survey (GRS).

Fall 2016 cohorts (formerly CDS B4-B11) into four groups:


lecipients of a Federal Pell Grant" column.


he cohort total in the fourth column (formerly CDS B4-B11).

a for the Fall 2015

DOES NOT MATCH PASSHE

2018 cohort.





ts who entered in Fall 2021 (or the

70.51%

# C. FIRST-TIME, FIRST-YEAR ADMISSION

# C1-C2: Applications

- **C1 First-time, first-year students:** Provide the number of degree-seeking, first-time, first-year students who applied, were admitted, and enrolled (full- or part-time) in **Fall 2022**.
  - · Include early decision, early action, and students who began studies during summer in this cohort.
  - Applicants should include only those students who fulfilled the requirements for consideration for admission (i.e., who completed actionable applications) and who have been notified of one of the following actions: admission, non-admission, placement on waiting list, or application withdrawn (by applicant or institution).

• Since the total may include students who did not provide gender data, the detail need not sum to the total.

If your institution collects and reports non-binary gender data, please use the "Another Gender" category.

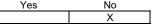
• Note that recent high school graduates and other students without prior postsecondary experience will still be considered "first-time students" for fall enrollment reporting purposes even if they enrolled in the summer prior to fall enrollment.

Total first-time, first-year men who applied	2957		2962	
Total first-time, first-year women who applied	5636	8593	5641	8603
Total first-time, first-year men who were admitted	2674		2679	
Total first-time, first-year women who were admitted	5226	7900	5231	7910
Total full-time, first-time, first-year men who enrolled	665		651	
Total part-time, first-time, first-year men who enrolled	20	685	32	683
Total full-time, first-time, first-year women who enrolled	1090		1087	
Total part-time, first-time, first-year women who enrolled	6	1096	8	1095

#### C2 First-time, first-year wait-listed students

Students who met admission requirements but whose final admission was contingent on space availability

Do you have a policy of placing students on a waiting list?



If yes, please answer the questions below for Fall 2022 admissions:

WAITING LIST	TOTAL
Number of qualified applicants offered a place on waiting list:	
Number accepting a place on the waiting list:	
Number of wait-listed students admitted:	

Is your waiting list ranked? If yes, do you release that information to students? Do you release that information to school counselors?

Yes	No

## C3-C5: Admission Requirements

## C3 High school completion requirement

Check the appropriate box to identify your high school completion requirement for degree-seeking entering students:

X High school diploma is required and GED is accepted

High school diploma is required and GED is not accepted

High school diploma or equivalent is not required

C4 Does your institution require or recommend a general college-preparatory program for degreeseeking students?

	Require
Х	Recommend

Neither require nor recommend

**C5 Distribution of high school units required and/or recommended.** Specify the distribution of academic high school course units required and/or recommended of all or most degree-seeking students using Carnegie units (one unit equals one year of study or its equivalent). If you use a different system for calculating units, please convert.

Required Recommended

Total academic units		
English	4	
Mathematics	3	
Science	3	
Of these, units that must be	2	
Foreign language		2
Social studies		3
History		
Academic electives		
Computer Science		
Visual/Performing Arts		
Other (specify)		

#### C6-C7: Basis for Selection

C6 Do you have an open admission policy, under which virtually all secondary school graduates or students with GED equivalency diplomas are admitted without regard to academic record, test scores, or other qualifications? If so, check which applies:

Open admission policy as described above for all students

Open admission policy as described above for most students, but-selective admission for out-of-state students selective admission to some programs other (explain):

#### C7 Relative importance of each of the following academic and nonacademic factors in your first-time, first-year, degree-seeking general (not including programs with specific criteria) admissions decisions.

	Very Important	Important	Considered	Not Considered
Academic				
Rigor of secondary school record		Х		
Class rank			Х	
Academic GPA	Х			
Standardized test scores			Х	
Application Essay			Х	
Recommendation(s)			Х	
Nonacademic				
Interview			Х	
Extracurricular activities			Х	
Talent/ability			Х	
Character/personal qualities			Х	
First generation			Х	
Alumni/ae relation				Х
Geographical residence				Х
State residency				Х
Religious affiliation/commitment				Х
Racial/ethnic status				Х
Volunteer work				Х
Work experience				Х
Level of applicant's interest				Х

Please provide additional information if the importance of any specific academic or nonacademic factors differ by academic p

# C8: SAT and ACT Policies

Entrance exams

Does your institution make use of SAT, ACT, or SAT Subject Test scores in **admission** decisions for first-time, first-year, degree-seeking applicants?

Yes	No
x	

C8A If yes, place check marks in the appropriate boxes below to reflect your institution's policies for use in admission for Fall 2023.

	ADMISSION				
	Require	Bacommond	commend Require for Some Consider if Submitted Co	Not	
	Require	Recomment		Submitted	Considered
SAT or ACT				Х	
ACT Only				Х	
SAT Only				Х	

C8B Has been removed from the CDS.

C8C Has been removed from the CDS.

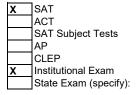
C8D In addition, does your institution use applicants' test scores for academic advising?

	Yes
Х	No

**C8E** Latest date by which SAT or ACT scores must be received for fall-term admission Latest date by which SAT Subject Test scores must be received for fall-term admission 1-May NA

C8F	If necessary, use this space to clarify your test	We are test optional through at least 2025
	policies (e.g., if tests are recommended for some	
	students, or if tests are not required of some	
	students due to differences by academic program,	
	student academic background, or if other	
	examinations may be considered in lieu of the SAT	
	students, or if tests are not required of some students due to differences by academic program, student academic background, or if other	

C8G Please indicate which tests your institution uses for placement (e.g., state tests):



#### C9-C12: First-time, first-year Profile

Provide information for ALL enrolled, degree-seeking, full-time and part-time, first-time, first-year students enrolled in Fall 2022, including students who began studies during summer, international students/nonresidents, and students admitted under special arrangements.

# C9 Percent and number of first-time, first-year students enrolled in Fall 2022 who submitted national standardized (SAT/ACT) test scores.

- Include information for ALL enrolled, degree-seeking, first-time, first-year students who submitted test scores.
- Do not include partial test scores (e.g., mathematics scores but not critical reading for a category of students) or combine other standardized test results (such as TOEFL) in this item.
- Do not convert SAT scores to ACT scores and vice versa.
- If a student submitted multiple sets of scores for a single test, report this information according to how
  you use the data. For example:
- If you consider the highest scores from either submission, use the highest combination of scores (e.g., verbal from one submission, math from the other).
- If you average the scores, use the average to report the scores.

	Percent	Number
Submitting SAT Scores	42%	701
Submitting ACT Scores	2%	26

For each assessment listed below, report the score that represents the 25th percentile (the score that 25 percent of the first-time, first-year population scored at or below) and the 75th percentile score (the score that 25 percent scored at or above).

Assessment	25th Percentile	50th Percentile	75th Percentile
SAT Composite	960	1060	1140
SAT Evidence-Based Reading and	480	540	580
SAT Math	460	520	570
ACT Composite	17	21	23
ACT Math	17	19	22
ACT English	15	19	23
ACT Writing	0	0	0
ACT Science	0	0	0
ACT Reading	16	21	26

Percent of first-time, first-year students with scores in each range:

Score Range	SAT Evidence- Based Reading and Writing (SAT VERBAL)	SAT Math NSATM
700-800	2.14%	0.86%
600-699	18.69%	12.41%
500-599	47.36%	49.22%
400-499	28.82%	32.24%
300-399	3.00%	5.28%
200-299	0.00%	0.00%
Totals should = 100%	100.01%	100.01%

Score Range	SAT Composite SS_TOTAL
1400-1600	1.28
1200-1399	12.84
1000-1199	50.21
800-999	32.38
600-799	3.28
400-599	0
Totals should = 100%	9999.00%

	Score Range	ACT Composite	ACT English	ACT Math	ACT Reading	ACT Science
	30-36	7.69%	<b>J</b> -		J	
	24-29	15.38%	15.38%	11.54%	23.08%	23.08%
	18-23	46.15%	34.62%	53.85%	38.46%	50.00%
	12-17	30.77%	30.77%	30.77%	23.08%	23.08%
	6-11	0.00%	11.54%	0.00%	3.85%	0.00%
	Below 6	0.00%	0.00%	0.00%	0.00%	0.00%
Total	s should = 100%	99.99%	100.00%	100.01%	100.01%	100.01%

C10 Percent of all degree-seeking, first-time, first-year students who had high school class rank within each of the following ranges (report information for those students from whom you collected high school rank information)

Assessment	Percent	Ĩ
Percent in top tenth of high school graduating class	8%	
Percent in top quarter of high school graduating class	30%	
Percent in top half of high school graduating class	66%	Top half +
Percent in bottom half of high school graduating class	34%	bottom half = 100%
Percent in bottom quarter of high school graduating class	10%	Ī
Percent of total first-time, first-year students who submitted high school		Ī
class rank:	66%	

C11 Percentage of all enrolled, degree-seeking, first-time, first-year students who had high school gradepoint averages within each of the following ranges (using 4.0 scale). Report information only for those students from whom you collected high school GPA.

Score Range	Percent
Percent who had GPA of 4.0	20.18%
Percent who had GPA between 3.75 and 3.99	13.48%

Percent who had GPA between 3.50 and 3.74	16.80%
Percent who had GPA between 3.25 and 3.49	13.97%
Percent who had GPA between 3.00 and 3.24	11.94%
Percent who had GPA between 2.50 and 2.99	17.05%
Percent who had GPA between 2.0 and 2.49	6.03%
Percent who had GPA between 1.0 and 1.99	0.49%
Percent who had GPA below 1.0	0.06%
Totals should = 100%	100.00%

C12 Average high school GPA of all degree-seeking, first-time, first-year students who submitted GPA:


Percent of total first-time, first-year students who submitted high school GPA:

3.39%	
98.00%	

# C13-C20: Admission Policies

## C13 Application Fee

If your institution has waived its application fee for the Fall 2022 admission cycle please select no.



If you have an application fee and an on-line application option, please indicate policy for students who apply on-line:

	Same fee				
	Free Reduced				
			Yes	No	
	Can on-line application fee be wa	ived for			Ī
	applicants with financial need?				l
C14	Application closing date				
			Yes	No	T
	Does your institution have an applic date?	ation closing		Х	
		Date			
	Application closing date (fall) Priority Date				
	Filonity Date		l		
C15	Are first-time, first-year students	accorded for tor	ne othor than	Yes	No
015	the fall?	accepted for terr		Х	
C16	Notification to applicants of admi	ssion decision s	ent (fill in one only	)	
Х	On a rolling basis beginning	1-Sep			
	By (date):	· P			
	Other:				
C17	Reply policy for admitted application	nts (fill in one only	1)		
	Must reply by (date):				
	No set date				
Х	Must reply by May 1st or within Other:	2	weeks if notified t	hereafter	
	Deadline for housing deposit (MMD Amount of housing deposit:	not required			

Refundable if student does not enroll?

Yes,	in	full
Yes,	in	part
No		

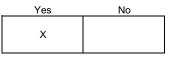
#### C18 Deferred admission

Does your institution allow students to postpone enrollment after admission? If yes, maximum period of postponement: 1 year

Yes	No
х	
-	

### C19 Early admission of high school students

Does your institution allow high school students to enroll as full-time, first-time, first-year students one year or more before high school graduation?



No

Х

Yes

C20 Common Application: Question removed from CDS. (Initiated during 2006-2007 cycle)

#### C21-C22: Early Decision and Early Action Plans

#### C21 Early Decision

Does your institution offer an early decision plan (an admission plan that permits students to apply and be notified of an admission decision well in advance of the regular notification date and that asks students to commit to attending if accepted) for first-time, first-year applicants for fall enrollment?

If "yes," please complete the following:

First or only early decision plan closing date

First or only early decision plan notification date Other early decision plan closing date

Other early decision plan notification date

## For the Fall 2022 entering class:


Number of early decision applications received by your institution Number of applicants admitted under early decision plan Please provide significant details about your early decision plan:

#### C22 Early action

Do you have a nonbinding early action plan whereby students are notified of an admission decision well in advance of the regular notification date but do not have to commit to attending your college?

If "yes," please complete the following: Early action closing date Early action notification date

Is your early action plan a "restrictive" plan under which you limit students from applying to other early plans?



Yes	No		



IF use New APPLEVEL and NEW Level Degree then get same as PASSHE. If an applicant is admitted and enrolled then PASSHE uses th

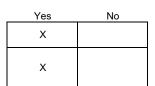
1778

# **D. TRANSFER ADMISSION**

## **D1-D2: Fall Applicants**

D1 Does your institution enroll transfer students? (If no, please skip to Section E) If yes, may transfer students earn advanced standing credit by transferring credits earned from course work

completed at other colleges/universities?



D2 Provide the number of students who applied, were admitted, and enrolled as degree-seeking transfer students in <u>Fall 2022.</u>

If your institution collects and reports non-binary gender data, please use the "Another Gender" category.

	Applicants	Admitted	Enrolled	if use NewAPPLVL totals match PASSHE		
Men	237	221	129	124		
Women	303	279	156	149		
Another Gender	0	0	0	0		
Total	540	500	285	273 IUP Transfer Student Type UG- entered IUP nu		

#### D3-D11: Application for Admission

D3 Indicate terms for which transfers may enroll:

Х	Fall
	Winter
Х	Spring
	Summer

		Yes	No	
D4	Must a transfer applicant have a minimum number of credits completed or else must apply as an entering first-year student?		х	
	If yes, what is the minimum number of credits and the unit			

If yes, what is the minimum number of cred of measure?

D5 Indicate all items required of transfer students to apply for admission:

	Required of All	Recommended of All	Recommended of Some	Required of Some	Not Required
High school transcript	Х				
College transcript(s)	Х				
Essay or personal			Х		
Interview					Х
Standardized test scores					Х
Statement of good standing from prior	х				

- **D6** If a minimum high school grade point average is required of transfer applicants, specify (on a 4.0 scale):
- **D7** If a minimum college grade point average is required of transfer applicants, specify (on a 4.0 scale): 2
- D8 List any other application requirements specific to transfer applicants:

Dietetics requires a 3.0 GPA and completion of two required Science courses before transfer. All Education majors require a 3.0 GPA if a student has 36 or more credits. Students who have less than 36 credits need a 2.75 GPA. Exercise Science requires a 2.5 GPA. Fine Arts majors in Theatre, Music Education, Music Performance, Art Studio , Art Education and Graphic Design must complete portfolio review or an audition. Nurse LPN majors need to have 8 credits of Chemistry, Anatomy and Physiology I and II. They also must have a 2.0 GPA and a current LPN license. Pre Med and Pre-Vet majors must have a 3.0 GPA. Safety Science majors require a 2.5 GPA. Speech Pathology requires a 3.0 GPA

**D9** List application priority, closing, notification, and candidate reply dates for transfer students. If applications are reviewed on a continuous or rolling basis, place a check mark in the "Rolling admission" column.

D9		Priority Date	Closing Date	Notification Date	Reply Date	Kolling	
D9	Fall					X	
D9	Winter					V	
D9 D9	Spring Summer					Х	
20				·			
				Yes	No		
D10	Does an open admission po	licy, if reported,	apply to		Х		
	transfer students?						
D11	Describe additional requirer	nents for transfe	er admission, if	applicable:			
	A number of majors all ha		uirements. Plea	se see D8 above	e. Information is	available on	
	D12-D17: Transfer Cre		transfer webs	ite.			
D12	Report the lowest grade ear						
	course that may be transfer	red for credit:	D	_			
				Number	Lipit Type		
D13	Maximum number of credits	or courses that	t may be		Unit Type		
	transferred from a two-year	institution:	2	no limit	credits		
				Number	Unit Type		
D14	Maximum number of credits	or courses that	t may be				
	transferred from a four-year	institution:		no limit	credits		
D16	Minimum number of credits	that transford m		1			
015	at your institution to earn ar			22.50			
		-					
D16	Minimum number of credits that transfers must complete at your institution to earn a bachelor's degree:			20.00			
	at your institution to earn a	ee:	30.00				
D17	Describe other transfer credit policies:						
	Students with an AA or a AS General Education courses						
	will be waived except for co						
	meet all specific requirement	nts for the IUP N	lajor and meet	IUP graduation r	equirements pe	rtinent to that	
	degree.						
_	D18-D22: Military Service Transfer Credit Policies						
D18	Does your institution accept	the following m	illitary/veteran l	ransfer credits:			
				Yes	No		
	American Council on Educa		N	X			
	College Level Examination DANTES Subject Standardi			X			
	,	, ,	,	· · · · · · ·			
D10	Maximum number of credits	or courses that	t may be	Number	Unit Type		
019	transferred based on militar			No maximum			
	American Council on Educa	tion (ACE):	·	limit			
				Number	Unit Type		
D20	Maximum number of credits or	courses that may	be transferred		onic Type		
	based on Department of Defen assessments (College Level Ex			No maximum			
	DANTES Subject Standardized	5		limit			
				·			
D21	Are the military/veteran credit to	ransfer nolicies o	ublished on your	Yes	No		
	website?				Х		

If yes, please provide the URL where the policy can be located:

**D22** Describe other military/veteran transfer credit policies unique to your institution:

Students should send in their DD 214 and JST/SMART/CCAF transcripts for review. Students will receive 4 credits for their Wellness requirement by completing Basic Training

# **E. ACADEMIC OFFERINGS AND POLICIES**

**E1 Special study options:** Identify those programs available at your institution. Refer to the glossary for definitions.

[	Х	Accelerated program
		Comprehensive transition and postsecondary program for students with intellectual disabilities
	Х	Cross-registration
	Х	Distance learning
	Х	Double major
	Х	Dual enrollment
	Х	English as a Second Language (ESL)
	Х	Exchange student program (domestic)
	Х	External degree program
	Х	Honors Program
	Х	Independent study
	Х	Internships
	Х	Liberal arts/career combination
	Х	Student-designed major
	Х	Study abroad
	Х	Teacher certification program
	Х	Undergraduate Research
	Х	Weekend college
		Other (specify):

# E2 Has been removed from the CDS.

# E3 Areas in which all or most students are required to complete some course

	work prior to graduation:
Х	Arts/fine arts
Х	Computer literacy
Х	English (including composition)
Х	Foreign languages
Х	History
	Physical Education / newly added
Х	Humanities
Х	Intensive writing / newly added
Х	Mathematics
Х	Philosophy
Х	Sciences (biological or physical)
Х	Social science
	Other (describe):

# F. STUDENT LIFE

# F1 Percentages of first-time, first-year degree-seeking students and degree-seeking undergraduates enrolled in Fall 2022 who fit the following categories:

	First-time, first- year students	Undergraduate s
Percent who are from out of state (exclude international/nonresidents from the numerator and denominator)	4%	4%
Percent of men who join fraternities	0%	9%
Percent of women who join sororities	0%	9%
Percent who live in college-owned, -operated, or - affiliated housing	86%	35%
Percent who live off campus or commute	14%	65%
Percent of students age 25 and older	0%	5%
Average age of full-time students	18	20
Average age of all students (full- and part-time)	18	21

F2 Activities offered. Identify those programs available at your institution.



# F3 ROTC (program offered in cooperation with Reserve Officers' Training Corps)

	Marine Option (for Naval ROTC)	On Campus	At Cooperating Institution	Name of Cooperating
Army ROTC is offered:		Х		
Naval ROTC is offered:				
Air Force ROTC is offered:				

**F4** Housing: Check all types of college-owned, -operated, or -affiliated housing available for undergraduates at your institution.

Х	Coed dorms		
	Men's dorms		
	Women's dorms		
	Apartments for married students		
	Apartments for single students		
Х	Special housing for disabled students		
Х	Special housing for international students		
	Fraternity/sorority housing		
	Cooperative housing		
Х	Theme housing		
Х	Wellness housing		
Х	Living Learning Communities		
Х	Other housing options (specify):		

Gender-Inclusive Housing

# **G. ANNUAL EXPENSES**

#### G0 Please provide the URL of your institution's net price calculator: https://www.iup.edu/admissions/undergraduate/costs-financial-aid-scholarships/index.html

Provide 2023-2024 academic year costs of attendance for the following categories that are applicable to your institution.

Check here if your institution's 2023-2024 academic year costs of attendance are not available at this time and provide an approximate date (i.e., month/day) when your institution's final 2023-2024 academic year costs of attendance will be available:

### G1 Undergraduate full-time tuition, required fees, room and board

List the typical tuition, required fees, and room and board for a full-time undergraduate student for the FULL 2023-2024 academic year. (30 semester hours or 45 quarter hours for institutions that derive annual tuition by multiplying credit hour cost by number of credits).

- A full academic year refers to the period of time generally extending from September to June; usually equated to two semesters, two trimesters, three quarters, or the period covered by a four-one-four plan.
- Room and board is defined as double occupancy and 19 meals per week or the maximum meal plan. ٠
- Required fees include only charges that all full-time students must pay that are not included in tuition (e.g., registration, health, or activity fees.)
- . Do not include optional fees (e.g., parking, laboratory use).

	First-Year	Undergraduates
PRIVATE INSTITUTIONS		
Tuition:		
PUBLIC INSTITUTIONS		
Tuition: In-district	\$7,716	\$7,716
Tuition: In-state (out-of-district):		
Tuition: Out-of-state:	\$11,200	\$11,200
Tuition: Non-resident	\$19,152	\$19,152
FOR ALL INSTITUTIONS		
Required Fees	\$3,664	\$3,664
Room and Board (on-campus):	\$12,570	\$12,570
Room Only (on-campus):	\$8,950	\$8,950
Board Only (on-campus meal plan):	\$3,620	\$3,620

Comprehensive tuition and room and board fee (if your college cannot provide separate tuition and room and board fees):

Other:

G

	Minimum	Maximum
<b>G2</b> Number of credits per term a student can take for the stated full-time tuition.	12	18
	Yes	No
<b>G3</b> Do tuition and fees vary by year of study (e.g., sophomore, junior, senior)?		х
<b>G4</b> Do tuition and fees vary by undergraduate instructional program?		х

program?

If yes, what percentage of full-time undergraduates pay more than the tuition and fees reported in G1?

G5 Provide the estimated expenses for a typical full-time undergraduate student:

	Residents	Commuters (living at home)	Commuters (not living at home)
Books and supplies:	\$1,100	\$1,100	\$1,100
Room only:			\$9,182
Board only:		\$3,620	\$3,620
Room and board total*			
Transportation:	\$500	\$1,500	\$500
Other expenses:	\$1,580	\$1,580	\$1,580

\* If your college cannot provide separate room and board figures for commuters not living at home

G6 Undergraduate per-credit-hour charges (tuition only): PRIVATE INSTITUTIONS:

PUBLIC INSTITUTIONS:	
In-district:	\$322.00
In-state (out-of-district):	
Out-of-state:	\$463.00
NONRESIDENTS:	\$798.00

# H. FINANCIAL AID

Please refer to the following financial aid definitions when completing Section H.

Awarded aid: The dollar amounts offered to financial aid applicants.

**Financial aid applicant:** Any applicant who submits any one of the institutionally required financial aid applications/forms, such as the FAFSA.

**Indebtedness:** Aggregate dollar amount borrowed through any loan program (federal, state, subsidized, unsubsidized, private, etc.; excluding parent loans) while the student was enrolled at an institution. Student loans co-signed by a parent are assumed to be the responsibility of the student and **should** be included.

**Institutional scholarships and grants:** Endowed scholarships, annual gifts and tuition funded grants for which the institution determines the recipient.

Financial need: As determined by your institution using the federal methodology and/or your institution's own standards.

**Need-based aid:** College-funded or college-administered award from institutional, state, federal, or other sources for which a student must have financial need to qualify. This includes both institutional and non-institutional student aid (grants, jobs, and loans).

**Need-based scholarship or grant aid:** Scholarships and grants from institutional, state, federal, or other sources for which a student must have financial need to qualify.

**Need-based self-help aid:** Loans and jobs from institutional, state, federal, or other sources for which a student must demonstrate financial need to qualify.

**Non-need-based scholarship or grant aid:** Scholarships and grants, gifts, or merit-based aid from institutional, state, federal, or other sources (including unrestricted funds or gifts and endowment income) awarded solely on the basis of academic achievement, merit, or any other non-need-based reason. When reporting questions H1 and H2, non-need-based aid that is used to meet need should be counted as need-based aid.

#### Note: Suggested order of precedence for counting non-need money as need-based:

- 1. Non-need institutional grants6. Non-need outside grants2. Non-need tuition waivers7. Non-need student loans3. Non-need athletic awards8. Non-need parent loans
- 4. Non-need federal grants
- Non-need work
- 5. Non-need state grants

**Non-need-based self-help aid:** Loans and jobs from institutional, state, or other sources for which a student need not demonstrate financial need to qualify.

**Private student loans:** A nonfederal loan made by a lender such as a bank, credit union or private lender used to pay for up to the annual cost of education, less any financial aid received.

**External scholarships and grants:** Scholarships and grants received from outside (private) sources that students bring with them (e.g., Kiwanis, National Merit scholarships). The institution may process paperwork to receive the dollars, but it has no role in determining the recipient or the dollar amount **Work study and employment:** Federal and state work study aid, and any employment packaged by your institution in financial aid awards.

### DO NOT INCLUDE ANY AID RELATED TO THE CARES ACT OR UNIQUE THE COVID-19 PANDEMIC

## Aid Awarded to Enrolled Undergraduates

H1 Enter total dollar amounts awarded to enrolled full-time and less than full-time degree-seeking undergraduates (using the same cohort reported in CDS Question B1, "total degree-seeking" undergraduates) in the following categories.

• If the data being reported are final figures for the 2021-2022 academic year (see the next item below),

- Include aid awarded to international students (i.e., those not qualifying for federal aid).
- Aid that is non-need-based but that was used to meet need should be reported in the need-based aid column.

• For a suggested order of precedence in assigning categories of aid to cover need, see the entry for "non-

# Do NOT include any aid related to the CARES Act or unique to the COVID-19 pandemic.

	2022-2023
Indicate the academic year for which data are reported for items H1,	
H2, H2A, and H6 below:	

Which needs-analysis methodology does your institution use in awarding institutional aid? (Formerly H3)

2021-2022 Final X

# X Federal methodology (FM)

Institutional methodology (IM)

Both FM and IM

	Need-based	Non-need-
Scholarships/Grants		
Federal	\$13,718,130	\$1,000
State all states, not only the state in which your institution is located	\$7,519,636	\$303,474
<b>Institutional:</b> Endowed scholarships, annual gifts and tuition funded grants, awarded by the college, excluding athletic aid and tuition waivers (which are reported below).	¢0 574 000	¢2.440.044
	\$9,571,063	\$3,410,914
Scholarships/grants from external sources (e.g. Kiwanis, National Merit) not awarded by the college	\$1,548,593	\$737,656
Total Scholarships/Grants	\$32,357,422	\$4,453,045
Self-Help		
Student loans from all sources (excluding parent loans)	\$31,091,491	\$18,617,619
Federal Work-Study	\$5,579,779	
State and other (e.g., institutional) work-study/employment (Note: Excludes Federal Work-Study captured above.)		\$430,307
Total Self-Help	\$36,671,270	\$19,047,927
Parent Loans	\$5,040,057	\$5,649,211
Tuition Waivers		
Note: Reporting is optional. Report tuition waivers in this row if you		
choose to report them. Do not report tuition waivers elsewhere.	\$1,217,576	\$2,507,734
Athletic Awards	\$896,320	\$918,869

H2 Number of Enrolled Students Awarded Aid: List the number of degree-seeking full-time and less-thanfull-time undergraduates who applied for and were awarded financial aid from any source.

# Aid that is non-need-based but that was used to meet need should be counted as needbased aid.

• Numbers should reflect the cohort awarded the dollars reported in H1.

 In the chart below, students may be counted in more than one row, and full-time, first-time, first-year students should also be counted as full-time undergraduates.

#### • Do NOT include any aid related to the CARES Act or unique to the COVID-19 pandemic.

		Full-time First-time First-year	Full-time Undergrad (Incl. Fresh)	Less Than Full-time Undergrad
Α	Number of degree-seeking undergraduate students (CDS Item B1 if reporting on Fall 2022 cohort)	1579	6254	863
в	Number of students in line <b>a</b> who applied for need- based financial aid	1521	5543	355
С	Number of students in line <b>b</b> who were determined to	1216	4416	292
D	Number of students in line <b>c</b> who were awarded any	1216	4388	266
Е	Number of students in line <b>d</b> who were awarded any	816	2846	193
F	Number of students in line <b>d</b> who were awarded any	1077	3858	176
G	Number of students in line <b>d</b> who were awarded any	1201	3185	69
н	Number of students in line <b>d</b> whose need was fully met	218	733	15
I	On average, the percentage of need that was met of students who were awarded any need-based aid. Exclude any aid that was awarded in excess of need as well as any resources that were awarded to replace	72.5%	68.5%	45.3%
J	The average financial aid package of those in line <b>d</b> . Exclude any resources that were awarded to replace EFC ( <u>PLUS loans, unsubsidized loans, and private</u> alternative loans)	\$ 15,625	\$ 14,457	\$ 7,480
к	Average need-based scholarship and grant award of those in line <b>e</b>	\$ 7,455	\$ 7,136	\$ 4,199
L	Average need-based self-help award ( <u>excluding PLUS</u> <u>loans, unsubsidized loans, and private alternative loans</u> ) of those in line <b>f</b>	\$ 4,466	\$ 5,243	\$ 4,228
М	Average need-based loan ( <u>excluding PLUS loans,</u> unsubsidized loans, and private alternative loans) of	\$ 3,153	\$ 4,057	\$ 3,936

- **H2A** Number of Enrolled Students Awarded Non-need-based Scholarships and Grants: List the number of degree-seeking full-time and less-than-full-time undergraduates who had no financial need and who were awarded institutional non-need-based scholarship or grant aid.
  - Numbers should reflect the cohort awarded the dollars reported in H1.
  - In the chart below, students may be counted in more than one row, and full-time, first-time, first-year students should also be
  - Do NOT include any aid related to the CARES Act or unique to the COVID-19 pandemic.

		Full-time First-time First-year	Full-time Undergrad (Incl. Fresh.)	Less Than Full-time Undergrad
Ν	Number of students in line <b>a</b> who had no financial need and who were awarded institutional non-need-based scholarship or grant aid (exclude those who were awarded athletic awards and tuition benefits)	39	387	15
0	Average dollar amount of institutional non-need-based scholarship and grant aid awarded to students in line <b>n</b>	\$ 2,054	\$ 2,773	\$ 1,276
Ρ	Number of students in line <b>a</b> who were awarded an institutional non-need-based athletic scholarship or grant	34	146	4
Q	Average dollar amount of institutional non-need-based	\$ 3,144	\$ 6,048	\$ 8,981

# Note: These are the graduates and loan types to include and exclude in order to fill out CDS H4 and H5.

Include:

- 2022 undergraduate class: all students who started at your institution as first-time students and received a bachelor's degree between July 1, 2021 and June 30, 2022.
- Only loans made to students who borrowed while enrolled at your institution.
- Co-signed loans.

Exclude

- Students who transferred in.
- Money borrowed at other institutions.
- Parent loans
- Students who did not graduate or who graduated with another degree or certificate (but no bachelor's degree).
- Any aid related to the CARE Act or unique the COVID-19 pandemic.

H4 Provide the number of students in the 2022 undergraduate class who started at your institution as first-time students and received a bachelor's degree between July 1, 2021 and June 30, 2022. Exclude students who transferred into your institution.

1292

# H5. Number and percent of students in class (defined in H4 above) borrowing from federal, non-federal, and any loan sources, and the average (or mean) amount borrowed.

- The "Average per-undergraduate-borrower cumulative principal borrowed," is designed to provide better information about student borrowing from federal and nonfederal (institutional, state, commercial) sources.
- The numbers, percentages, and averages for each row should be based only on the loan source specified
  for

the particular row. For example, the federal loans average (row b) should only be the cumulative average of federal loans and the private loans average (row e) should only be the cumulative average of private loans.

		Average per-	
Number in the	Percent of the	undergraduate-	
class (defined	class (defined	borrower	
in H4 above)	above) who	cumulative	
 who borrowed	borrowed from	principal	

Source/Type of Loan		from the types of loans specified in the first column	the types of loans specified in the first column (nearest 1%)	borrowed from the types of loans specified in the first column (nearest \$1)	
A	Any loan program: Federal Perkins, Federal Stafford Subsidized and Unsubsidized, institutional, state, private loans that your institution is aware of, etc. Include both Federal Direct Student Loans and Federal Family Education Loans.	1,065	82.43%	\$45,388	
в	Federal loan programs: Federal Perkins, Federal Stafford Subsidized and Unsubsidized. Include both Federal Direct Student Loans and Federal Family Education Loans.	1,049	81.19%	\$27,986	
С	Institutional loan programs.				
D	State loan programs.				
E	Private student loans made by a bank or lender.	464	35.91%	\$40,748	

# Aid to Undergraduate Degree-seeking Nonresidents

# · Report numbers and dollar amounts for the same academic year checked in item H1

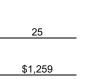
**H6** Indicate your institution's policy regarding institutional scholarship and grant aid for undergraduate degreeseeking nonresidents:

	Institutional need-based scholarship or grant aid is available
Х	Institutional non-need-based scholarship or grant aid is available
	Institutional scholarship or grant aid is not available

If institutional financial aid is available for undergraduate degree-seeking nonresidents, provide the number of undergraduate degree-seeking nonresidents who were awarded need-based or non-need-based aid:

Average dollar amount of institutional financial aid awarded to undergraduate degreeseeking nonresidents:

Total dollar amount of institutional financial aid awarded to undergraduate degreeseeking nonresidents:



\$46,599 Includes oncampus housin

**H7** Check off all financial aid forms nonresident first-year financial aid applicants must submit:

Institution's own financial aid form
CSS/Financial Aid PROFILE
International Student's Financial Aid Application
International Student's Certification of Finances
Other (specify):

# **Process for First-Year Students**

H8 Check off all financial aid forms domestic first-year financial aid applicants must submit:

Х	FAFSA
	Institution's own financial aid form
	CSS/Financial Aid PROFILE
Х	State aid form
	Noncustodial PROFILE
	Business/Farm Supplement
	Other (specify):

**H9** Indicate filing dates for first-year students:

Priority date for filing required financial aid forms: \_\_\_\_\_1-May

Deadline for filing required financial aid forms:

No deadline for filing required forms (applications processed on a rolling basis)

H10 Indicate notification dates for first-year students (answer a or b):

a) Students notified on or about (date): 20-Nov b) Students notified on a rolling basis: X Yes No If yes, starting date: 20-Nov

H11 Indicate reply dates:

Students must reply by (date):			
or within	weeks of notification.		

# Types of Aid Available

Please check off all types of aid available to undergraduates at your institution:

# H12 Loans

Х	Direct Subsidized Stafford Loans
Х	Direct Unsubsidized Stafford Loans
Х	Direct PLUS Loans
Х	Federal Perkins Loans
	Federal Nursing Loans
	State Loans
	College/university loans from institutional funds
	Other (specify):

# H13 Need Based Scholarships and Grants

Х	Federal Pell
Х	SEOG
Х	State scholarships/grants
Х	Private scholarships
Х	College/university scholarship or grant aid from institutional funds
Х	United Negro College Fund
	Federal Nursing Scholarship
	Other (specify):

#### H14 Check off criteria used in awarding institutional aid. Check all that apply.

	Non-Need Based	Need-Based
Academics	Х	Х
Alumni affiliation	Х	Х
Art	Х	Х
Athletics	Х	
Job skills	Х	Х
ROTC	Х	
Leadership	Х	Х
Minority status		
Music/drama	Х	Х
Religious affiliation		
State/district residency	Х	Х

H15 If your institution has recently implemented any major financial aid policy, program, or initiative to make your institution more affordable to incoming students such as replacing loans with grants, or waiving costs for families below a certain income level please provide details below:

In fall 2022 we began a flat tuition rate for PA undergraduate students taking 12-18 credits. Starting in fall 2023 U.S. undergraduate students from outside PA will also be

able to take 12-18 credits at a flat tuition rate. See https://www.iup.edu/tuition-plan/index.html for additional details.

Are these policies related to the COVID-19 pandemic?



g scholarships

# I. INSTRUCTIONAL FACULTY AND CLASS SIZE

# I-1. Please report the number of instructional faculty members in each category for Fall 2022. Include faculty who are on your institution's payroll on the census date your institution uses for IPEDS/AAUP.

The following definition of full-time instructional faculty is used by the American Association of University Professors (AAUP) in its annual Faculty Compensation Survey (the part time definitions are not used by AAUP). Instructional Faculty is defined as those members of the instructional-research staff whose major regular assignment is instruction, including those with released time for research. Use the chart below to determine inclusions and exclusions:

		Full-time	Part-time
A	Instructional faculty in preclinical and clinical medicine, faculty who are not paid (e.g., those who donate their services or are in the military), or research-only faculty, post-doctoral fellows, or pre-doctoral fellows	Exclude	Include only if they teach one or more non- clinical credit courses
В	Administrative officers with titles such as dean of students, librarian, registrar, coach, and the like, even though they may devote part of their time to classroom instruction and may have faculty status	Exclude	Include if they teach one or more non- clinical credit courses
С	Other administrators/staff who teach one or more non-clinical credit courses even though they do not have faculty status	Exclude	Include
D	Undergraduate or graduate students who assist in the instruction of courses, but have titles such as teaching assistant, teaching fellow, and the like	Exclude	Exclude
Е	Faculty on sabbatical or leave with pay	Include	Exclude
F	Faculty on leave without pay	Exclude	Exclude
G	Replacement faculty for faculty on sabbatical leave or leave with pay	Exclude	Include

*Full-time instructional faculty:* faculty employed on a full-time basis for instruction (including those with released time for research)

**Part-time instructional faculty:** Adjuncts and other instructors being paid solely for part-time classroom instruction. Also includes full-time faculty teaching less than two semesters, three quarters, two trimesters, or two four-month sessions. Employees who are not considered full-time instruction faculty but who teach one or more non-clinical credit courses may be counted as part-time faculty.

*Minority faculty:* includes faculty who designate themselves as Black, non-Hispanic; American Indian or Alaska Native; Asian, Native Hawaiian or other Pacific Islander, or Hispanic.

**Doctorate:** includes such degrees as Doctor of Philosophy, Doctor of Education, Doctor of Juridical Science, and Doctor of Public Health in any field such as arts, sciences, education, engineering, business, and public administration. Also includes terminal degrees formerly designated as "first professional," including dentistry (DDS or DMD), medicine (MD), optometry (OD), osteopathic medicine (DO), pharmacy (DPharm or BPharm), podiatric medicine (DPM), veterinary medicine (DVM), chiropractic (DC or DCM), or law (JD).

Terminal master's degree: a master's degree that is considered the highest degree in a field: example, M. Arch (in architecture) and MFA (master of fine arts in art or theater).

I-1.			Full-Time	Part-Time	Total	]
	Α	Total number of instructional faculty	375	78	453	
	В	Total number who are members of minority groups	54	6	60	Reporting Ethnicity
	С	Total number who are women	181	48	229	
	D	Total number who are men	193	25	218	6 faculty with blank gender
	Е	Total number who are nonresidents (international)	2	1	3	
	F	Total number with doctorate, or other terminal degree				
	G	Total number whose highest degree is a master's but not a terminal				
	0	master's				
	Н	Total number whose highest degree is a bachelor's				
	1	Total number whose highest degree is unknown or other (Note:				
	-	Items <b>f</b> , <b>g</b> , <b>h</b> , and <b>i</b> must sum up to item <b>a</b> .)				
		Total number in stand-alone graduate/professional programs in				
	J	which faculty teach virtually only graduate-level students				

#### I-2. Student to Faculty Ratio

Report the Fall 2022 ratio of full-time equivalent students (full-time plus 1/3 part time) to full-time equivalent instructional faculty (full time plus 1/3 part time). In the ratio calculations, exclude both faculty and students in stand-alone graduate or professional programs such as medicine, law, veterinary, dentistry, social work, business, or public health in which faculty teach virtually only graduate level

• Do not count undergraduate or graduate student teaching assistants as faculty.

Fall 2022 Student to Faculty ratio	16	to 1	(based on	6085	students	Updated 12-21-23 lh
	-	-	and	391.98	faculty).	

### I-3. Undergraduate Class Size

In the table below, please use the following definitions to report information about the size of classes and class sections offered in the Fall 2022 term.

Please include classes that have been moved online in response to the COVID-19 pandemic.

**Class Sections:** A class section is an organized course offered for credit, identified by discipline and number, meeting at a stated time or times in a classroom or similar setting, and not a subsection such as a laboratory or discussion session. Undergraduate class sections are defined as any sections in which at least one degree-seeking undergraduate student is enrolled for credit. Exclude distance learning classes and noncredit classes and individual instruction such as dissertation or thesis research, music instruction, or one-to-one readings. Exclude students in independent study, co-operative programs, internships, foreign language taped tutor sessions, practicums, and all students in one-on-one classes. Each class section should be counted only once and should not be duplicated because of course catalog cross-listings.

**Class Subsections:** A class subsection includes any subsection of a course, such as laboratory, recitation, and discussion subsections that are supplementary in nature and are scheduled to meet separately from the lecture portion of the course. Undergraduate subsections are defined as any subsections of courses in which degree-seeking undergraduate students enrolled for credit. As above, exclude noncredit classes and individual instruction such as dissertation or thesis research, music instruction, or one-to-one readings. Each class subsection should be counted only once and should not be duplicated because of cross-listings.

Using the above definitions, please report for each of the following class-size intervals the number of *class sections* and *class subsections* offered in Fall 2022. For example, a lecture class with 800 students who met at another time in 40 separate labs with 20 students should be counted once in the "100+" column in the class section column and 40 times under the "20-29" column of the class subsections table.

#### Number of Class Sections with Undergraduates Enrolled

Undergraduate v		U	/					
	2-9	10-19	20-29	30-39	40-49	50-99	100+	Total
CLASS SECTIONS	72	171	236	114	72	98	21	784
	2-9	10-19	20-29	30-39	40-49	50-99	100+	Total

Undergraduate Class Size (provide numbers)

# J. Disciplinary areas of DEGREES CONFERRED

# J1

Degrees conferred between July 1, 2021 and June 30, 2022 For each of the following discipline areas, provide the percentage of diplomas/certificates, associate, and bachelor's degrees awarded. To determine the percentage, use majors, not headcount (e.g., students with one degree but a double major will be represented twice). Calculate the percentage from your institution's IPEDS Completions by using the sum of 1st and 2nd majors for each CIP code as the numerator and the sum of the Grand Total by 1st Majors and the Grand Total by 2nd major as the denominator. If you prefer, you can compute the percentages using 1st majors only.

Category	Diploma/Certificates	Associate	Bachelor's	CIP 2020 Categories to Include
Agriculture				01
Natural resources and conservation				03
Architecture			0.42%	04
Area, ethnic, and gender studies	0.47%		0.12%	05
Communication/journalism	0.94%		5.46%	09
Communication technologies				10
Computer and information sciences			2.82%	11
Personal and culinary services	60.85%	81.48%		12
Education	2.36%		4.86%	13
Engineering			0.30%	14
Engineering technologies			4.56%	15
Foreign languages, literatures, and linguistics	5.19%		0.30%	16
Family and consumer sciences			2.58%	19
Law/legal studies				22
English			1.86%	23
Liberal arts/general studies		14.81%	1.98%	24
Library science				25
Biological/life sciences			4.26%	26
Mathematics and statistics			1.14%	27
Military science and military technologies				28 & 29
Interdisciplinary studies	4.25%		1.74%	30
Parks and recreation	0.47%		4.74%	31
Philosophy and religious studies			0.30%	38
Theology and religious vocations				39
Physical sciences			1.44%	40
Science technologies				41
Psychology			3.90%	42
Homeland Security, law enforcement, firefighting,	17.45%			43
Public administration and social services				44
Social sciences	3.77%		14.81%	45
Construction trades				46
Mechanic and repair technologies				47
Precision production				48
Transportation and materials moving				49
Visual and performing arts	2.83%		7.31%	50
Health professions and related programs	Î		13.67%	51
Business/marketing		3.70%	20.74%	52
History	1.42%		0.72%	54
Other	1			
TOTAL (should = 100%)	100.00%	100.00%	100.00%	
· · · · ·	212	27	1668	

Bachelors	Associates	Diploma/Certs
Baomelors	71000010100	Dipionia/Ocita
7		
2		1
91		1
47		
	22	129
81		129 5
5		
76		
5		11
43		
31		
33	4	
71		
19		
20		0
29 79		9
5		1
5		
24		
27		
65		
		37
247		8
122		6
228		
346	1	
12		3

# Common Data Set Definitions

All definitions related to the financial aid section appear at the end of the Definitions document.

" Items preceded by an asterisk (\*) represent definitions agreed to among publishers which do not appear on the CDS document but may be present on individual publishers' su

Additional guidance for some terms, particularly those common with the IPEDS survey, may be found here: https://surveys.nces.ed.gov/ipeds/public/glossary

\*Academic advisement: Plan under which each student is assigned to a faculty member or a trained adviser, who, through regular meetings, helps the student plan and implemer. Accelerated program: Completion of a college program of study in fewer than the usual number of years, most often by attending summer sessions and carrying extra courses do Admitted student: Applicant who is offered admission to a degree-granting program at your institution.

\*Adult student services: Admission assistance, support, orientation, and other services expressly for adults who have started college for the first time, or who are re-entering after American Indian or Alaska Native: A person having origins in any of the original peoples of North and South America (including Central America) and maintaining tribal affili Applicant (first-time, first year): An individual who has fulfilled the institution's requirements to be considered for admission (including payment or waiving of the application Application fee: That amount of money that an institution charges for processing a student's application for acceptance. This amount is *not* creditable toward tuition and require Asian: A person having origins in any of the original peoples of the Far East, Southeast Asia, or the Indian subcontinent, including, for example, Cambodia, China, India, Japan, Associate degree: An award that normally requires at least two but less than four years of full-time equivalent college work.

Bachelor's degree: An award (baccalaureate or equivalent degree, as determined by the Secretary of the U.S. Department of Education) that normally requires at least four years Black or African American: A person having origins in any of the black racial groups of Africa.

Board (charges): Assume average cost for 19 meals per week or the maximum meal plan.

Books and supplies (costs): Average cost of books and supplies. Do not include unusual costs for special groups of students (e.g., engineering or art majors), unless they constitu Calendar system: The method by which an institution structures most of its courses for the academic year.

Campus Ministry: Religious student organizations (denominational or nondenominational) devoted to fostering religious life on college campuses. May also refer to Campus Cr

\*Career and placement services: A range of services, including (often) the following: coordination of visits of employers to campus; aptitude and vocational testing; interest inv Carnegie units: One year of study or the equivalent in a secondary school subject.

Certificate: See Postsecondary award, certificate, or diploma.

Class rank: The relative numerical position of a student in his or her graduating class, calculated by the high school on the basis of grade-point average, whether weighted or unw College-preparatory program: Courses in academic subjects (English, history and social studies, foreign languages, mathematics, science, and the arts) that stress preparation f Common Application: The standard application form distributed by the National Association of Secondary School Principals for a large number of private colleges who are men \*Community service program: Referral center for students wishing to perform volunteer work in the community or participate in volunteer activities coordinated by academic c Commuter: A student who lives off campus in housing that is not owned by, operated by, or affiliated with the college. This category includes students who commute from home Comprehensive transition and postsecondary program for students with intellectual disabilities: Programs designed to support postsecondary students with intellectual disabilities: Programs designed to support postsecondary students with intellectual disabilities: Programs designed to support postsecondary students with intellectual disabilities: Programs designed to support postsecondary students with intellectual disabilities: Programs designed to support postsecondary students with intellectual disabilities: Programs designed to support postsecondary students with intellectual disabilities: Programs designed to support postsecondary students with intellectual disabilities: Programs designed to support postsecondary students with intellectual disabilities: Programs designed to support postsecondary students with intellectual disabilities: Programs designed to support postsecondary students with intellectual disabilities: Programs designed to support postsecondary students with intellectual disabilities: Programs designed to support postsecondary students with intellectual disabilities: Programs designed to support postsecondary students with intellectu

Continuous basis (for program enrollment): A calendar system classification that is used by institutions that enroll students at any time during the academic year. For example Cooperative education program: A program that provides for alternate class attendance and employment in business, industry, or government.

Cooperative housing: College-owned, -operated, or -affiliated housing in which students share room and board expenses and participate in household chores to reduce living exp \*Counseling service: Activities designed to assist students in making plans and decisions related to their education, career, or personal development.

Credit: Recognition of attendance or performance in an instructional activity (course or program) that can be applied by a recipient toward the requirements for a degree, diploma Credit course: A course that, if successfully completed, can be applied toward the number of courses required for achieving a degree, diploma, certificate, or other recognized pc Credit hour: A unit of measure representing an hour (50 minutes) of instruction over a 15-week period in a semester or trimester system or a 10-week period in a quarter system. Cross-registration: A system whereby students enrolled at one institution may take courses at another institution without having to apply to the second institution.

Deferred admission: The practice of permitting admitted students to postpone enrollment, usually for a period of one academic term or one year.

Degree: An award conferred by a college, university, or other postsecondary education institution as official recognition for the successful completion of a program of studies. Degree-seeking students: Students enrolled in courses for credit who are recognized by the institution as seeking a degree or recognized postsecondary credential. At the undergy Differs by program (calendar system): A calendar system classification that is used by institutions that have occupational/vocational programs of varying length. These schools Diploma: See Postsecondary award, certificate, or diploma.

**Distance learning:** An option for earning course credit at off-campus locations via cable television, internet, satellite classes, videotapes, correspondence courses, or other means **Doctor's degree-research/scholarship**: A Ph.D. or other doctor's degree that requires advanced work beyond the master's level, including the preparation and defense of a disser **Doctor's degree-professional practice**: A doctor's degree that is conferred upon completion of a program providing the knowledge and skills for the recognition, credential, or li **Doctor's degree-other**: A doctor's degree that does not meet the definition of a doctor's degree - research/scholarship or a doctor's degree - professional practice. **Double major**: Program in which students may complete two undergraduate programs of study simultaneously.

**Dual enrollment:** A program through which high school students may enroll in college courses while still enrolled in high school. Students are not required to apply for admission **Early action plan:** An admission plan that allows students to apply and be notified of an admission decision well in advance of the regular notification dates. If admitted, the cance **Early admission:** A policy under which students who have not completed high school are admitted and enroll full time in college, usually after completion of their junior year. **Early decision plan:** A plan that permits students to apply and be notified of an admission decision (and financial aid offer if applicable) well in advance of the regular notificatic **English as a Second Language (ESL):** A course of study designed specifically for students whose native language is not English.

Exchange student program-domestic: Any arrangement between a student and a college that permits study for a semester or more at another college in the United States with External degree program: A program of study in which students earn credits toward a degree through independent study, college courses, proficiency examinations, and person: Extracurricular activities (as admission factor): Special consideration in the admissions process given for participation in both school and nonschool-related activities of intere First-time student: A student attending any institution for the first time at the level enrolled. Includes students enrolled in the fall term who attended a postsecondary institution First-time, first-year student: A student attending any institution for the first time at the undergraduate level. Includes students enrolled in the fall term who attended college for First-year student: A student who has completed less than the equivalent of 1 full year of undergraduate work; that is, less than 30 semester hours (in a 120-hour degree program \*New student orientation: Orientation addressing the academic, social, emotional, and intellectual issues involved in beginning college. May be a few hours or a few days in leng Full-time student (undergraduate): A student enrolled for 12 or more semester credits, 12 or more quarter credits, or 24 or more clock hours a week each term.

Geographical residence (as admission factor): Special consideration in the admission process given to students from a particular region, state, or country of residence.

Grade-point average (academic high school GPA): The sum of grade points a student has earned in secondary school divided by the number of courses taken. The most comm Graduate student: A student who holds a bachelor's or equivalent, and is taking courses at the post-baccalaureate level.

**\*Health services:** Free or low cost on-campus primary and preventive health care available to students.

High school diploma or recognized equivalent: A document certifying the successful completion of a prescribed secondary school program of studies, or the attainment of satis

Hispanic or Latino: A person of Mexican, Puerto Rican, Cuban, South or Central American, or other Spanish culture or origin, regardless of race.

Honors program: Any special program for very able students offering the opportunity for educational enrichment, independent study, acceleration, or some combination of these Independent study: Academic work chosen or designed by the student with the approval of the department concerned, under an instructor's supervision, and usually undertaken In-state tuition: The tuition charged by institutions to those students who meet the state's or institution's residency requirements.

International student: See Nonresident.

International student group: Student groups that facilitate cultural dialogue, support a diverse campus, assist international students in acclimation and creating a social network. Internship: Any short-term, supervised work experience usually related to a student's major field, for which the student earns academic credit. The work can be full- or part-time \*Learning center: Center offering assistance through tutors, workshops, computer programs, or audiovisual equipment in reading, writing, math, and skills such as taking notes,

\*Legal services: Free or low cost legal advice for a range of issues (personal and other).

Liberal arts/career combination: Program in which a student earns undergraduate degrees in two separate fields, one in a liberal arts major and the other in a professional or sp Living learning community: Residential programs that allow students to interact with students who share common interests. In addition to living together, students may also par Master's degree: An award that requires the successful completion of a program of study of generally one or two full-time equivalent academic years of work beyond the bachele Minority affiliation (as admission factor): Special consideration in the admission process for members of designated racial/ethnic minority groups. \*Minority student center: Center with programs, activities, and/or services intended to enhance the college experience of students of color.

Model United Nations: A simulation activity focusing on conflict resolution, globalization, and diplomacy. Assuming roles as foreign ambassadors and "delegates," students con

Native Hawaiian or Other Pacific Islander: A person having origins in any of the original peoples of Hawaii, Guam, Samoa, or other Pacific Islands.

Nonresident: A person who is not a citizen or national of the United States and who is in this country on a visa or temporary basis and does not have the right to remain indefinite \*On-campus day care: Licensed day care for students' children (usually age 3 and up); usually for a fee.

Open admission: Admission policy under which virtually all secondary school graduates or students with GED equivalency diplomas are admitted without regard to academic re-Other expenses (costs): Include average costs for clothing, laundry, entertainment, medical (if not a required fee), and furnishings.

Out-of-state tuition: The tuition charged by institutions to those students who do not meet the institution's or state's residency requirements.

Part-time student (undergraduate): A student enrolled for fewer than 12 credits per semester or quarter, or fewer than 24 clock hours a week each term.

Permanent Resident or other eligible non-citizen: A person who is not a citizen or national of the United States and who has been admitted as a legal immigrant for the purpos \*Personal counseling: One-on-one or group counseling with trained professionals for students who want to explore personal, educational, or vocational issues.

Post-baccalaureate certificate: An award that requires completion of an organized program of study requiring 18 credit hours beyond the bachelor's; designed for persons who l Post-master's certificate: An award that requires completion of an organized program of study of 24 credit hours beyond the master's degree but does not meet the requirement: Postsecondary award, certificate, or diploma: Includes the following three IPEDS definitions for postsecondary awards, certificates, and diplomas of varying durations and cre

Less Than 1 Academic Year : Requires completion of an organized program of study at the postsecondary level (below the baccalaureate degree) in less than 1 academic year (2

At Least 1 But Less Than 2 Academic Years: Requires completion of an organized program of study at the postsecondary level (below the baccalaureate degree) in at least 1 but

At Least 2 But Less Than 4 Academic Years: Requires completion of an organized program of study at the postsecondary level (below the baccalaureate degree) in at least 2 but

Private institution: An educational institution controlled by a private individual(s) or by a nongovernmental agency, usually supported primarily by other than public funds, and Private for-profit institution: A private institution in which the individual(s) or agency in control receives compensation, other than wages, rent, or other expenses for the assum Private nonprofit institution: A private institution in which the individual(s) or agency in control receives no compensation, other than wages, rent, or other expenses for the ass Proprietary institution: See Private for-profit institution.

Public institution: An educational institution whose programs and activities are operated by publicly elected or appointed school officials, and which is supported primarily by p Quarter calendar system: A calendar system in which the academic year consists of three sessions called quarters of about 12 weeks each. The range may be from 10 to 15 weel Race/ethnicity: Category used to describe groups to which individuals belong, identify with, or belong in the eyes of the community. The categories do not denote scientific defir Race/ethnicity unknown: Category used to classify students or employees whose race/ethnicity is not known and whom institutions are unable to place in one of the specified ra Recognized Postsecondary Credential: Includes both Title IV eligible degrees, certificates, and other recognized postsecondary credentials. Any credential that is received after Religious affiliation/commitment (as admission factor): Special consideration given in the admission process for affiliation with a certain church or faith/religion, commitmen \*Religious counseling: One-on-one or group counseling with trained professionals for students who want to explore religious problems or issues.

\*Remedial services: Instructional courses designed for students deficient in the general competencies necessary for a regular postsecondary curriculum and educational setting. Required fees: Fixed sum charged to students for items not covered by tuition and required of such a large proportion of all students that the student who does NOT pay is the ex Room and board (charges)—on campus: Assume double occupancy in institutional housing and 19 meals per week (or maximum meal plan).

Secondary school record (as admission factor): Information maintained by the secondary school that may include such things as the student's high school transcript, class rank Semester calendar system: A calendar system that consists of two semesters during the academic year with about 16 weeks for each semester of instruction. There may be an ad Student-designed major: A program of study based on individual interests, designed with the assistance of an adviser.

Study abroad: Any arrangement by which a student completes part of the college program studying in another country. Can be at a campus abroad or through a cooperative agree **\*Summer session**: A summer session is shorter than a regular semester and not considered part of the academic year. It is not the third term of an institution operating on a trime **Talent/ability (as admission factor)**: Special consideration given to students with demonstrated talent/abilities in areas of interest to the institution (e.g., sports, the arts, languag **Teacher certification program**: Program designed to prepare students to meet the requirements for certification as teachers in elementary, middle/junior high, and secondary scl **Transfer applicant**: An individual who has fulfilled the institution's requirements to be considered for admission (including payment or waiving of the application fee, if any) an

Transfer student: A student entering the institution for the first time but known to have previously attended a postsecondary institution at the same level (e.g., undergraduate). T Transportation (costs): Assume two round trips to student's hometown per year for students in institutional housing or daily travel to and from your institution for commuter stu Trimester calendar system: An academic year consisting of 3 terms of about 15 weeks each.

Tuition: Amount of money charged to students for instructional services. Tuition may be charged per term, per course, or per credit.

\*Tutoring: May range from one-on-one tutoring in specific subjects to tutoring in an area such as math, reading, or writing. Most tutors are college students; at some colleges, th

Unit: a standard of measurement representing hours of academic instruction (e.g., semester credit, quarter credit, clock hour).

Undergraduate: A student enrolled in a four- or five-year bachelor's degree program, an associate degree program, or a vocational or technical program below the baccalaureate Undergraduate Research: Opportunities offered to undergraduate students to make original contributions in an academic discipline via the exploration of a specific research top

\*Veteran's counseling: Helps veterans and their dependents obtain benefits for their selected program and provides certifications to the Veteran's Administration. May also prov \*Visually impaired: Any person whose sight loss is not correctable and is sufficiently severe as to adversely affect educational performance.

Volunteer work (as admission factor): Special consideration given to students for activity done on a volunteer basis (e.g., tutoring, hospital care, working with the elderly or dis Wait list: List of students who meet the admission requirements but will only be offered a place in the class if space becomes available.

Weekend college: A program that allows students to take a complete course of study and attend classes only on weekends.

White: A person having origins in any of the original peoples of Europe, the Middle East, or North Africa.

\*Women's center: Center with programs, academic activities, and/or services intended to promote an understanding of the evolving roles of women.

Work experience (as admission factor): Special consideration given to students who have been employed prior to application, whether for relevance to major, demonstration of

# **Financial Aid Definitions**

External scholarships and grants: Scholarships and grants received from outside (private) sources that students bring with them (e.g., Kiwanis, National Merit scholarships). The

Financial aid applicant: Any applicant who submits any one of the institutionally required financial aid applications/forms, such as the FAFSA.

Indebtedness: Aggregate dollar amount borrowed through any loan program (federal, state, subsidized, unsubsidized, private, etc.; excluding parent loans) while the student was

Institutional scholarships and grants: Endowed scholarships, annual gifts and tuition funded grants for which the institution determines the recipient.

Financial need: As determined by your institution using the federal methodology and/or your institution's own standards.

Need-based aid: College-funded or college-administered award from institutional, state, federal, or other sources for which a student must have financial need to qualify. This inc

Need-based scholarship or grant aid: Scholarships and grants from institutional, state, federal, or other sources for which a student must have financial need to qualify.

Need-based self-help aid: Loans and jobs from institutional, state, federal, or other sources for which a student must demonstrate financial need to qualify.

Non-need-based scholarship or grant aid: Scholarships and grants, gifts, or merit-based aid from institutional, state, federal, or other sources (including unrestricted funds or gi

#### Note: Suggested order of precedence for counting non-need money as need-based:

- 1. Non-need institutional grants
- 2. Non-need tuition waivers
- 3. Non-need athletic awards
- 4. Non-need federal grants
- 5. Non-need state grants
- 6. Non-need outside grants
- 7. Non-need student loans
- 8. Non-need parent loans
- 9. Non-need work

Non-need-based self-help aid: Loans and jobs from institutional, state, or other sources for which a student need not demonstrate financial need to qualify.

Work study and employment: Federal and state work study aid, and any employment packaged by your institution in financial aid awards.

		-
		-
		-
		-
		-
		-
		-

_

1

1

1

1

1

1

]

]

]

]

but not more than five years of full-time equivalent college-level work. This includes ALL bachelor's degrees conferred in a five-year cooperative (work-study plan) program.

/entories, personal counseling; help in resume writing, interviewing, launching the job search; listings for those students desiring employment and those seeking permanent pos

may enroll students at specific times depending on the program desired. For example, a school might offer a two-month program in January, March, May, September, and No

rtation based on original research, or the planning and execution of an original project demonstrating substantial artistic or scholarly achievement. Some examples of this type i icense required for professional practice. The degree is awarded after a period of study such that the total time to the degree, including both pre-professional and professional professional

on date. Applicants agree to accept an offer of admission and, if admitted, to withdraw their applications from other colleges. There are three possible decisions for early decisi

on system of assigning numbers to grades counts four points for an A, three points for a B, two points for a C, one point for a D, and no points for an E or F. Unweighted GPA

e of obtaining permanent resident status (and who holds either a registration card [Form I-551 or I-151], a Temporary Resident Card [Form I-688], or an Arrival-Departure Re

completion of a program that is eligible for Title IV federal student aid. Credentials that are awarded to recognize an individual's attainment of measurable technical or indust

ster system or the fourth term of an institution operating on a quarter calendar system. The institution may have 2 or more sessions occurring in the summer months. Some sch

ifts and endowment income) awarded solely on the basis of academic achievement, merit, or any other non-need-based reason. When reporting questions H1 and H2, non-need

. (A cooperative plan provides for alternate class attendance and employment in business, industry, or government; thus, it allows students to combine actual work experien

reparation, equals at least six full-time equivalent academic years. Some of these degrees were formerly classified as "first-professional" and may include: Chiropractic (D.

cord [Form I-94] with a notation that conveys legal immigrant status, such as Section 207 Refugee, Section 208 Asylee, Conditional Entrant Parolee or Cuban-Haitian).

ry/occupational skills necessary to obtain employment or advance within an industry occupation. (Generally based on standards developed or endorsed by employers or ind

.C. or D.C.M.); Dentistry (D.D.S. or D.M.D.); Law (L.L.B. or J.D.); Medicine (M.D.); Optometry (O.D.); Osteopathic Medicine (D.O); Pharmacy (Pharm.D.); Podiatry (D.P.M.

, Pod.D., D.P.); or, Veterinary Medicine (D.V.M.), and others, as designated by the awarding institution.